HS-422S Accelerometer

4-20mA acceleration output via 2 Pin MS Connector

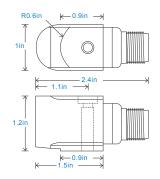
Key Features

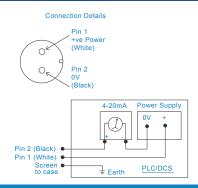
- 4-20mA acceleration output
- · For use with PLC/DCS systems
- · Side entry for easy access

Industries

Building services, Pulp and Paper, Mining, Metals, Utilities, Automotive, Water, Pharmaceutical







Technical Performance

 $\begin{array}{c} \mbox{Mounted Base Resonance} & 10\mbox{kHz min} \\ \mbox{Acceleration Ranges} & \mbox{see: 'How To Order' table $\pm 10\%$} \\ \mbox{Nominal 80Hz at 72°F} \\ \mbox{Frequency Response} & 600\mbox{cpm (10Hz) to 300\mbox{kcpm (5kHz)} $\pm 5\%$} \\ \mbox{- ISO10816} \\ \mbox{Isolation} & \mbox{Base isolated} \\ \mbox{Range} & \mbox{see: 'How To Order' table} \\ \mbox{Transverse Sensitivity} & \mbox{Less than 5\%} \\ \end{array}$

Mechanical

Case Material Stainless Steel Sensing Element/Construction PZT/Shear Mounting Torque 5.9ft. lbs Mounting Bolt Provided see: 'How To Order' table x 1.2in long Weight 6.5 oz. (nominal) Sheilded Cable Assembly see: www.hansfordsensors.com for options Connector HS-AA004 - non-booted HS-AA053 or HS-0054 - booted Mounting Threads see: 'How To Order' table

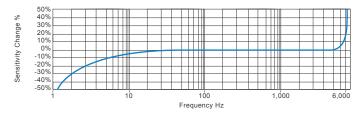
Electrical

Current Output 4-20mA DC proportional to acceleration
Supply Voltage 15-30 Volts DC (for 4-20mA)
Settling Time 1 second
Output Impedance Loop Resistance 600 Ohms max. at 24 Volts
Case Isolation >108 Ohms at 500 Volts

Environmental

Operating Temperature Range -13 to 194°F
Sealing IP68
Maximum Shock 5000g
EMC EN61326-1:2013

Typical Frequency Response




Applications

Fans, Motors, Pumps, Compressors, Centrifuges, Conveyors, Air Handlers, Gearboxes, Rolls, Dryers, Presses, Cooling, VAC, Spindles, Machine Tooling, Process Equipment

Vibration sensor should be firmly fixed to a flat surface (spot face surface may be needed to be produced and cable anchored to sensor body.)



How To Order





www.hansfordsensors.com sales@hansfordsensors.com

